Characteristics

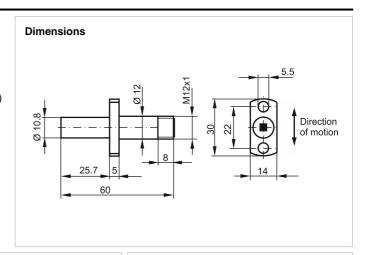
Rated operating distance 1.3 ... 2.5 mm for modules 1 ... 4.

Dynamic version, 5 Hz ... 20 kHz.

DC three-pole, push-pull output (plus- and minus-switching).

Rotation speed detection with high operating frequency (up to 20 kHz) and high geometrical resolution (module ≥ 1).

Hall element sensors are unsuitable for detecting slots, for axial approach, and for non-magnetic materials.



Technical Data

(Unless otherwise specified $U_B = 24 \text{ V}$, $T_U \approx 23 \,^{\circ}\text{C}$, and $I_L = 0$)

Rated operating distances s_n (10 kHz) 1.3 mm for module 1

1.8 mm for module 2

2.4 mm for module 3 2.5 mm for module 4

Effective operating distance s_r $s_n (1 \pm 10 \%)$

Operating voltage U_B 10 ... 24 ... 30 VDC

Permissible ripple voltage 10 % Current consumption without load ≤ 10 mA

Maximum current load capacity of the output ≤ 25 mA

Residual current (locked output) plus-switching ≤ 0.5 mA

minus-switching ≤ 2.5 mA

Voltage drop (conductive output; I_L = 25 mA) plus-switching ≤ 12 V

minus-switching ≤ 10 V

Output 1 push-pull,

temporary short-circuit protection ≤ 20 s

Operating frequency f 5 Hz ... 20 kHz Ambient temperature range T_U - 25 ... + 80 °C

Reverse polarity protection yes

Connection M12 connector, 4-pole

Maximum lead length ≤ 150 m

Weight 30 g

Design cylinder with flange

Housing material / sensing face brass / plastic (PBT)

Protection rating according to EN 60529 IP 65

Notes

For mounting, a precise vertical alignment of the housing to the tooth flanks is necessary. The switching point is not in the geometric axis of the hall element sensor. Keep away metal cuttings from the sensing face. Avoid operation near strong magnetic fields. The distance between the connecting lead and the control leads of the inductive loads should be ≥ 30 cm. Use a shielded lead for lead length > 10 m. When the sensor is switched on but not activated, the output signal may adopt either the low or the high state.

Mounting Instructions Gear wheel St37 / C45 Switching distance Tooth pitch Minimum width of the teeth Switching Distance as a Function of Module and Operating Frequency Switching distance in mm 3 10 kHz 2 Module module Switching distance in mm 2 10 15 20 Operating frequency in kHz-

Certification

Complies with standard EN 60947-5-2





Safety Regulations

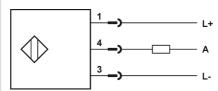
Connection, commissioning and maintenance may only be accomplished by qualified or instructed staff.

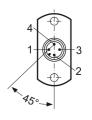
We are certified according to DIN EN ISO 9001

Subject to technical changes!

Wiring

DC voltage, three-pole, push-pull output, plug-in connection





Plug

KLASCHKA KB 5.14 HAD-11ms60b1-5Sd1